# VIZULO

# MINI MARTIN Smooth



#### Ventilation cable gland

Combines pressure equalization and cable gland in a single unit. It ensures high air flow rates as well as high water protection capacity

#### Glass

Flat glass. Glass is fixed to die-cast aluminium frame with screws

#### LED module

High quality LED's with optimal thermal resistance and energy consumption characteristic, for high lumen output and long expected life time. Color temperature available: 2700 K, 3000 K, 4000 K (1800 K, 2200 K, 3500 K, 5000 K, 5700 K, 6500 K available on customer request)

### Sockets

Zhaga and NEMA sockets compatible

### Protection

IP66 for the complete luminaire

### Module temperature control

The LED driver will start reducing the light output when the LED's approach critical temperature. The temperature is measured via a sensor placed on the PCB (function available on customer request)

**Body** Die-cast aluminium

### Lighting protection

Built-in surge protection starting from 3 kV till 10 kV

### Light regulation

MINI MARTIN drivers offer integrated midnight dimming and network-controlled 1-10 V and DALI protocols

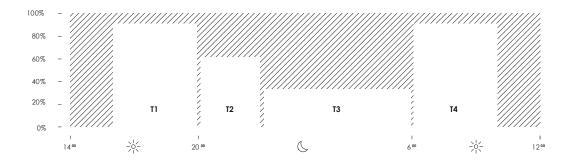
#### Impact resistance

Up to IK10 (Vandal protected) for the complete luminaire



### Midnight dimming

Midnight dimming provides multi-stage night-time power reduction based on an internal timer referenced to the power on/off time. There is no need for an external control infrastructure. The unit automatically performs a dimming profile based on the predefined scheduled reference to the midpoint, which is calculated based on the power on/off times.



## Mini martin smooth

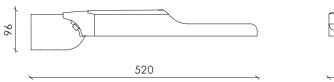
### with 60 mm console



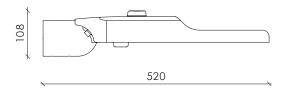
available on request

RAL7035 RAL9006 DB703

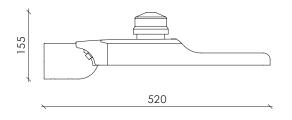
RAL9005



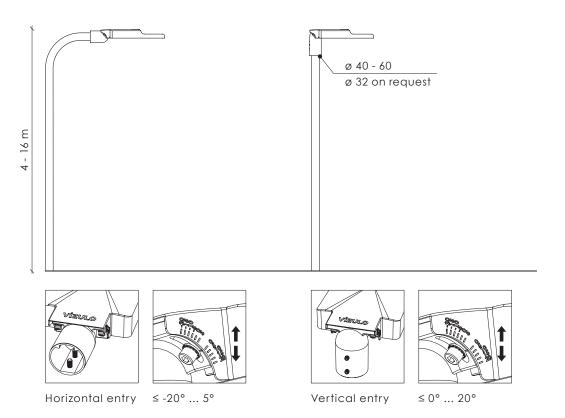




Dimensions with 2 Zhaga connectors



Dimensions with NEMA socket



Data subject to change | Last modified | January 24, 2024

# Mini martin smooth

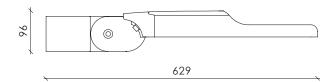
### with 60 mm adjustable console

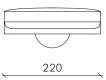


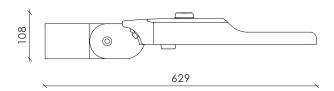
available on request

RAL7035 RAL9006 DB703

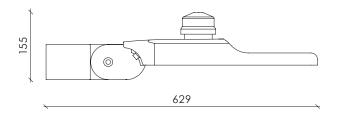
RAL9005



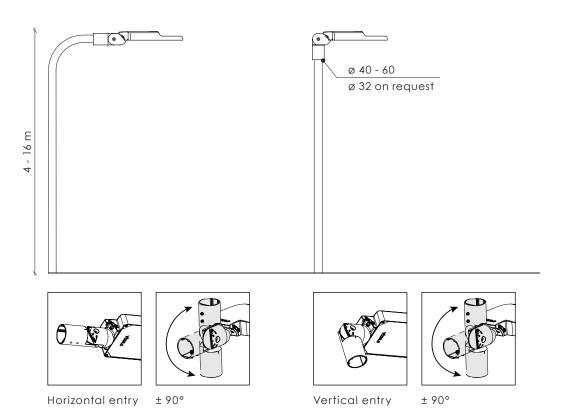




Dimensions with 2 Zhaga connectors



Dimensions with NEMA socket



Data subject to change | Last modified | January 24, 2024

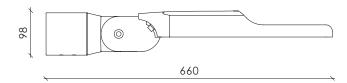
# Mini martin smooth

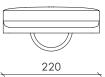
### with 76 mm adjustable console

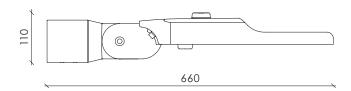


available on request

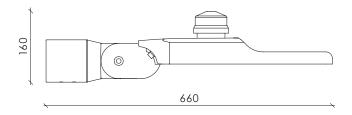
RAL9005



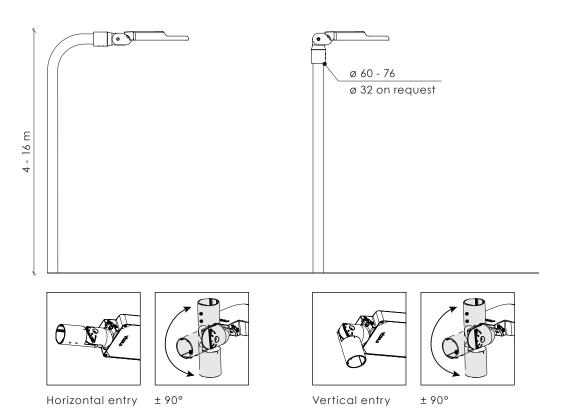




Dimensions with 2 Zhaga connectors



Dimensions with NEMA socket



Data subject to change | Last modified | January 24, 2024

### Features

### SAFETY SWITCH

Safety first! Quick and safe maintenance of the opened luminaire by automatic disconnecting the mains supply



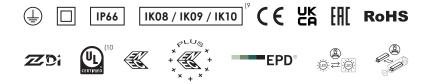
☑ ZHAGA UP AND DOWN

Connect up to 2 Zhaga Book 18 devices! Control luminaires and control motion on streets!





### Technical information



V	198 - 264 / 110 - 277 (1
Hz	50 - 60
W	5 - 130
Im	446 - 17 480 (2
lm/W	90 - 187 <sup>(3</sup>
К	2700 / 3000 / 4000 /
	TW 2700 - 6500 <sup>(4</sup>
°C	-40 up to +50 <sup>(5</sup>
CRI	>70 / >80 / >90 <sup>(4</sup>

Body: Dimming:	Die-cast aluminium DALI / 1-10 V / Midnight dimming / Step dimming / Mains dimming
Initial chromaticity:	MacAdam 5
Lifetime:	Eco 100 000 h (L90B10) at Ta = 25 °C*
	Standard 100 000 h (L98B10) at Ta = 25 °C*
	High density 100 000 h (L98B10) at Ta = $25 ^{\circ}C^*$
Warranty:	5 years
Installation:	Pre-wired cable 30 cm <sup>(6</sup>
Spigot:	32 - 40 mm <sup>(7</sup> / 40 - 60 mm / 60 - 76 mm
Socket:	NEMA Top / Zhaga Top and Bottom
Intelligent Control:	Stand-alone / Group / CMS
Sensor:	Motion / Motion + Daylight / Daylight
Surge protection:	4 / 6 / 10 kV <sup>(8</sup>
Corrosion protection:	Up to C5
Neto weight:	Up to 5.7 kg
Max. wind load	
area, SCd:	0.037 m <sup>2</sup>

<sup>1)</sup> Maximum operating voltage, ENEC certificate voltage 198 - 264 V, UL certificate voltage 110 - 277 V

- <sup>2)</sup> Lumen output indicated at CRI > 70
- <sup>3)</sup> This value depends from configuration and can reach even higher number when max efficient components are combined
- <sup>4)</sup> 1800 / 2200 / 3500 / 5000 / 5700 / 6500 K available on request along with other not listed CRI and CCT
- <sup>5)</sup> Operating temperature differs depending on chosen output wattage
- <sup>6)</sup> Other lengths available on request
- $^{7)}\,$  Achievable with an adapter for 40 60 mm spigot
- <sup>8)</sup> 10 kV (L-N; L/N-PE) surge protection device available on request
- <sup>9)</sup> Depending on the configuration. Please contact VIZULO export representatives for additional information
- <sup>10)</sup> Coming soon

\* This value is only informative and may change according to selected article. LED Lifetime is strongly depending from LEDs current and junction temperature – increase in LED current and luminaire power lead to increase of junction temperature and as consequence lifetime decrease. Thus, luminaire models with lower power, lower current (and lower junction temperature) will have higher lifetime than standard models. And high power and high current luminaire models may have negative lifetime deviation comparing to standard models. To receive precise value please contact VIZULO export representatives.

Technical parameters for final product can differ from typical data by 7% due to special conditions of LED manufacturing processes.

### Standard modules

4000 K | CRI 70

				I			I		
Number of LED's		4			8			12	
Nominal current, mA	270	500	730	140	540	700	280	500	670
Power, W	5	8	11	5	15	19	12	20	26
Luminous Flux, Im	520	920	1300	560	2000	2500	1650	2800	3550
Efficacy, lm/W	104	115	118	112	133	132	138	140	137
Power factor, PF	ι	Jp to 0.9	3		Up to 0.94	4	Up to 0.97		
				1					
Number of LED's		16			24				
Nominal current, mA	280	500	680	260	470	700			
Power, W	15	25	35	20	35	52			
Luminous Flux, Im	2150	3630	5000	3060	5300	7300			
Efficacy, lm/W	143	145	143	153	151	140			
Power factor, PF	ι	Jp to 0.9	7	Up to 0.97					
Luminaire efficacy	2700 k	5 - 52	2 W	446 -	6300 lm	90	- 130 lr	n/W	
	3000 k	< 5 - 5	2 W	490 -	6900 lm	98	- 142 In	n/W	
	5000 k	< 5 - 5	2 W	520 -	7300 lm	10	4 - 153	lm/W	
	5700 k	5 - 52	2 W	520 -	7300 lm	10	4 - 153	lm/W	

High density modules

\* Data for V01 optic. Check VIZULO members section for additional information

4000 K | CRI 70

				I						
Number of LED's		16			32			4	48	
Nominal current, mA	280	480	760	290	500	760	270	680	810	880
Power, W	15	25	39	29	50	75	40	100	120	130
Luminous Flux, Im	2150	3540	5300	4600	7600	10600	6400	14120	16420	17480
Efficacy, Im/W	143	142	136	159	152	141	160	141	137	134
Power factor, PF	ι	Jp to 0.9	8		Up to 0.9	97		Up to	o 0.98	
Luminaire efficacy	2700 k 3000 l 5000 k 5700 k	< 15 - 15 - 15 - 15 - 15 - 15 - 15 - 15	130 W 130 W 130 W 130 W	2000 2150 -	- 14980   - 16480 - 17480   - 17480	lm 120 m 130	5 - 137   6 - 150   6 - 160   6 - 160	m/W m/W		

### 4000 K | CRI 70

				I							
Number of LED's		8			16			24			
Nominal current, mA	285	475	700	270	480	710	270	640	755	810	
Power, W	15	25	38	28	50	75	40	100	120	130	
Luminous Flux, Im	2270	3580	5050	4250	7160	9935	6352	13605	15600	16560	
Efficacy, Im/W	151	143	133	152	143	132	159	136	130	127	
Power factor, PF	ι	Up to 0.98		Up to 0.98			Up to 0.99				
Luminaire efficacy	2700 K	15 - 1	30 W	2100 -	15415 In	n 119	9 - 148	m/W			
	3000 k	( 15 - 1	30 W	2170 -	15850 lr	n 12:	2 - 152	lm/W			
	5000 k	( 15 - 1	130 W	2240 -	- 16400 lı	m 12	6 - 157	lm/W			
	5700 K	15 - 1	130 W	2210 -	16170 In	n 124	4 - 155	lm/W			

### Model name principles

Γ	- F - Flood (flood light)   S - Smooth (finless)   T - Tool-less   E - Eco
MRS	
<b>Power [W]</b> 005 130	
Color rendering index ≥70 - 7   ≥80 - 8	
Color temperature [K]	
1800 6500   Standard values:   3000 K - 30   4000 K - 40   • full list below	
Lens type 2x2 - L01 LZ9 type 8 - V01 VZ9 • full list below	
LED module type	
8 LEDs, type 2x2 lens - AA 16 LEDs, type 4x2 lens - BT • full list below	
<b>LED quantity</b> 004 048	
Color black (RAL 9005) - CB silver (RAL 9006) - CS asphalt (DB 703) - CA other colors available on request	
Console	
post top / side-entry, 60 mm - N post top / side-entry, ±90°, 60 mm - R post top / side-entry, ±90°, 76 mm - P flood light - F	
Dimming non dimmable - N DALI - D midnight dimming - M NEMA socket (DALI) - Y Zhaga socket (DALI) - Z • full list below	
Surge protector	
6 kV 10 kV integrated in driver - G separate built-in 10 kV/10 kA SPD - H separate built-in 30 kV/15 kA SPD - K	
Insulation class I - 1 class II - 2	EXAMPLE MRSS 050 740 L01 AA024 CSN DG1

### • Full list of options

### Color temperature [K]

1800 ... 6500 2700 K - 27 3000 K - 30 4000 K - 40 Tunable White 2700-6500 - TW Nature Friendly Red - NR Nature Friendly Amber - NA Nature Friendly 1800 K - NK

### Lens

type 8 - V01 ... VZ9 type 2x2 - L01 ... LZ9 type 4x2 - B01 ... BZ9 type 6x1 - T01 ... TZ9 type 12 - Y01 ... YZ9 type 1 - Z01 ... ZZ9 custom configuration - M01 ... NZ9

#### Dimming

non dimmable - N DALI - D 1-10 V - A midnight dimming - M midnight dimming + DALI - R step dimming - S mains dimming - L wireless - W NEMA socket (DALI) - Y Zhaga socket (DALI) - Z \*custom configuration - X

#### LED module type

8 LEDs, type 2x2 lens - AA 16 LEDs, type 4x2 lens - BT 16 LEDs, type 8 lens - AF 8 LEDs, type 8 lens - BH 4 LEDs, type 2x2 lens - BG

#### \* CUSTOM CONFIGURATION EXAMPLE

NEMA socket + Zhaga socket; NEMA socket + Zhaga socket + midnight dimming; etc. Custom configuration information is available in order confirmation.

### LED modules

Туре	Max module quantity	Min LED quantity per module	Max LED quantity per module	Max LED quantity per luminaire	LED step	LED type	Lens type	Layout
AA	3	4	8	24	2	Standard Eco	type 2x2 L01LZ9	
AF	3	4	16	48	4	Standard	type 8 V01VZ9	
BT	3	4	16	48	4	Standard	type 4x2 B01BZ9	

```
Cable core count
```

Socket	Dimming	Model number abbreviation	Input cable core count - Class I	Input cable core count - Class II
None	None	Ν	3	2
None	DALI	D	5	4
None	Midnight dimming	Μ	3	2
None	Midnight dimming + DALI	R	5	4
None	Step dimming	S	5 (1	4 (1
None	Mains dimming	L	3	2
Zhaga	DALI	Z	3 (2	2 (2
Zhaga	Midnight dimming	Х	3	2
Zhaga	Mains dimming	Х	3	2
NEMA	DALI	Y	3 / 5 <sup>(3</sup>	2 / 4 <sup>(3</sup>
NEMA	Midnight dimming	Х	3	2
NEMA	Step dimming	Х	5 (1	4 (1
NEMA	Mains dimming	Х	3	2

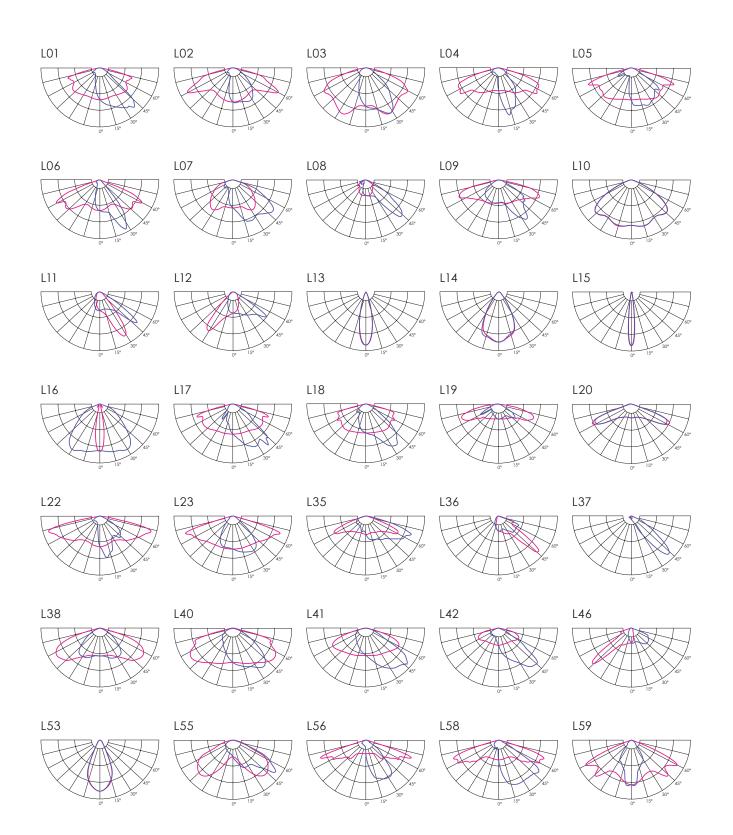
 $^{1)}\,$  1 core unused

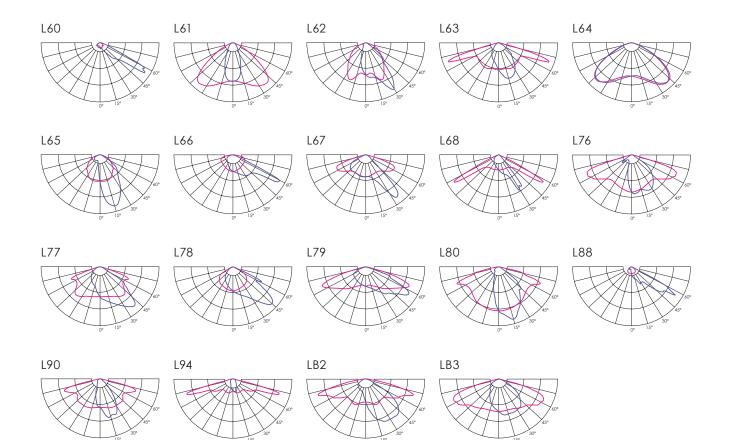
<sup>2)</sup> DALI wires used only for internal connection between driver and Zhaga socket(s)

<sup>3)</sup> +2 cores for external DALI connection

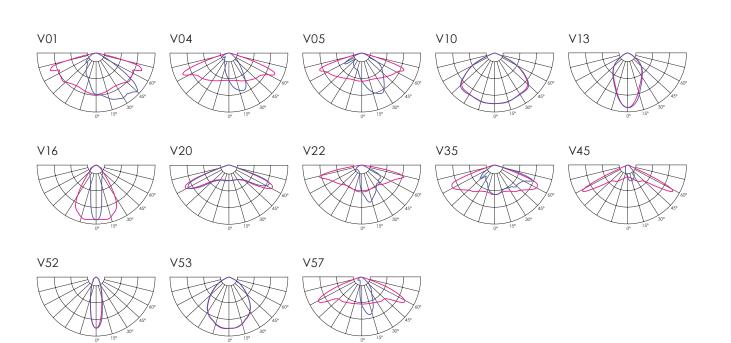
# Optics

Standard modules





### High density modules





### Pedestrian crossing optics

V	198 - 264 / 110 - 277 <sup>(1</sup>
Hz	50 - 60
W	5 - 52 (2
	15 - 130 <sup>(3</sup>
Im	Up to 7 300 $^{(2)}$
	Up to 16 560 <sup>(3</sup>
lm/W	Up to 187 <sup>(4</sup>
Κ	2700 / 3000 / 4000 /
	TW 2700 - 6500 <sup>(5</sup>
°C	-40 up to +50 <sup>(6</sup>
CRI	>70 / >80 / >90 <sup>(5</sup>

Body: Dimming:	Die-cast aluminium DALI / 1-10 V / Midnight dimming / Step dimming / Mains dimming
Initial chromaticity:	MacAdam 5
Lifetime:	Eco 100 000 h (L90B10) at Ta = 25 °C*
	Standard 100 000 h (L98B10) at Ta = 25 °C*
Warranty:	5 years
Installation:	Pre-wired cable 30 cm <sup>(7</sup>
Spigot:	32 - 40 mm <sup>(8</sup> / 40 - 60 mm / 60 - 76 mm
Socket:	NEMA Top / Zhaga Top and Bottom
Intelligent Control:	Stand-alone / Group / CMS
Sensor:	Motion / Motion + Daylight / Daylight
Surge protection:	4 / 6 / 10 kV <sup>(9</sup>
Corrosion protection:	Up to C5
Neto weight:	Up to 5.7 kg
Max. wind load	
area, SCd:	0.037 m <sup>2</sup>

<sup>1)</sup> Maximum operating voltage, ENEC certificate voltage 198 - 264 V, UL certificate voltage 110 - 277 V

2) Standard modules, lumen output indicated at CRI > 70 ECO modules, lumen output indicated at CRI > 70

3)

- <sup>4)</sup> This value depends from configuration and can reach even higher number when max efficient components are combined
- 5) 1800 / 2200 / 3500 / 5000 / 5700 / 6500 K available on request along with other not listed CRI and CCT
- 6) Operating temperature differs depending on chosen output wattage

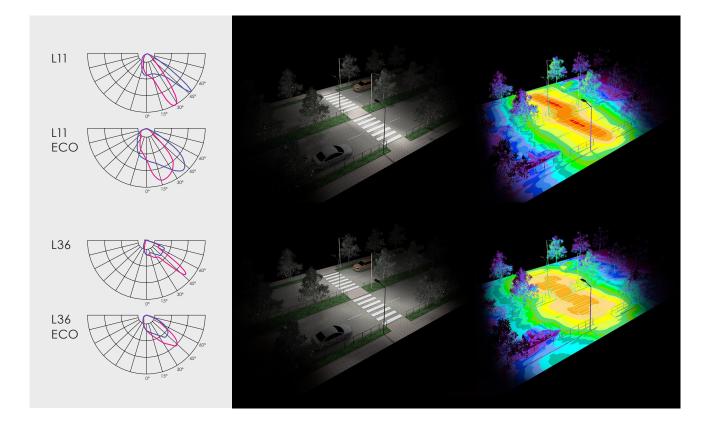
7) Other lengths available on request 8)

- Achievable with an adapter for 40 60 mm spigot 9)
- 10 kV (L-N; L/N-PE) surge protection device available on request <sup>10</sup> Depending on the configuration. Please contact VIZULO export representatives for additional information
- 11) Coming soon

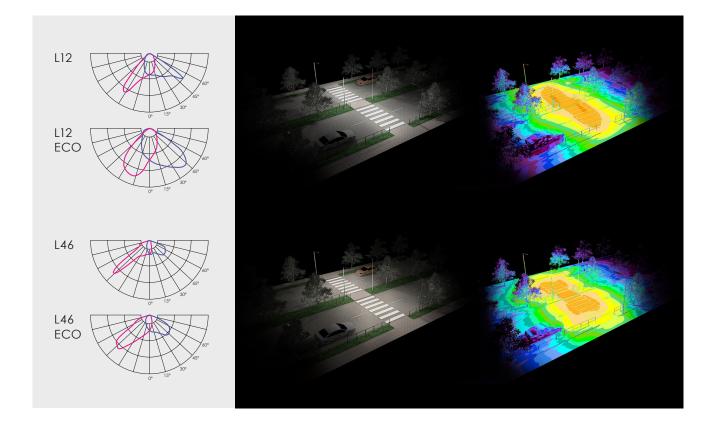
\* This value is only informative and may change according to selected article. LED Lifetime is strongly depending from LEDs current and junction temperature – increase in LED current and luminaire power lead to increase of junction temperature and as consequence lifetime decrease. Thus, luminaire models with lower power, lower current (and lower junction temperature) will have higher lifetime than standard models. And high power and high current luminaire models may have negative lifetime deviation comparing to standard models. To receive precise value please contact VIZULO export representatives.

Technical parameters for final product can differ from typical data by 7% due to special conditions of LED manufacturing processes.

### Right side traffic



### Left side traffic



## **Backlight cutter**

Backlight cutter | black

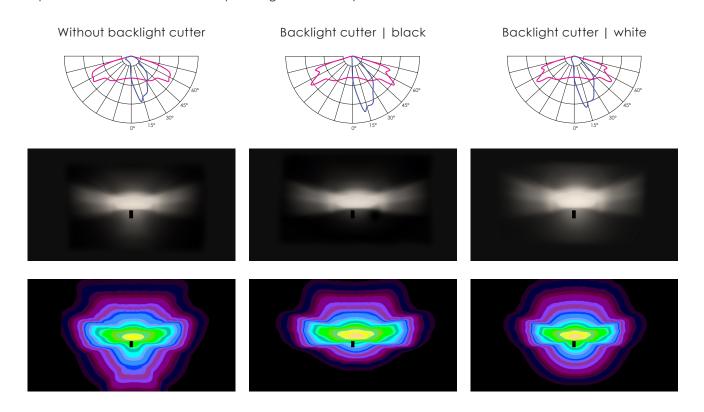
 $\langle \mathbf{r} \rangle$ 





Backlight cutter | white Art. 70000662

Optical loses from 10% to 31% depending from used optic.



### Visors



### Accessories

### MAUGLO Segment controller

Segment Controller receives commands from MAUGLO server via GSM and transmits tasks to Luminaire Controller via radio frequency communication.

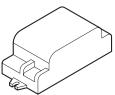
### MAUGLO Luminaire controller

Luminaire Controller is wireless mesh-networking device that uses 868 MHz for communication with Segment Controller and other Luminaire Controllers. It is delivered in various configurations to meet the needs of your applications. Art. 70010004



Art. 70010001 / LC2M-23-05-R Luminaire Controller - 2 relays

Art. 70010002 / LC2M-12-05-R Luminaire Controller - 1 relay



### MAUGLO Surge Protection device

Surge Protection device offersprotection against lighting surges; Voltage Protection level up (L-N)  $\leq$  1,5 kV Voltage Protection level up (L/N-PE)  $\leq$  2,0 kV U<sub>oc</sub> = 10 kV I<sub>max</sub> = 10 kA I<sub>nom</sub> = 5 kA

### **Radio Frequency Antenna**

Heavy duty IP67 enclosure Mounted in cabinet or luminaire body with 14 mm screw SMA connector

### Art. 70000108

Art. 70020001





Art. 70000362 Art. 70000333





Art. 70000113



Zhaga socket no cap

Zhaga socket with cap

Art. 70000612

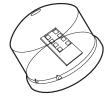
Art. 70000613





MSLC205RG Luminaire controller + radar, Zhaga, 80 mm

Art. 70010027

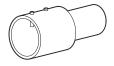


MSLC205RGL Luminaire controller, Zhaga, 80 mm Art. 70010029



**Console adapter** Spigot size 60 - 76 mm

Art. 70044002



Wall mounting bracket

Spigot size 40 - 60 mm

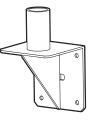
Art. 70044001



Wall mounting bracket

Vertical

Art. 70044004



### Connector

IP66 rated connector offers easy installation of the street luminaires. 3 wire cable connector

### Connector

IP66 rated connector offers easy installation of the street luminaires. 5 wire cable connector

Art. 70000313





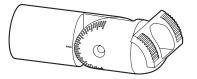


### Adjustable Console ±90°

40 mm to 60 mm - Mini Martin / Micro Martin

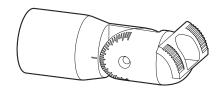
60 mm to 76 mm - Mini Martin / Micro Martin

Art. 70055005



### Adjustable Console ±90°

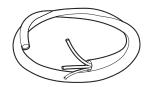
Art. 70055006



### Pre-installed cable sets For internal power supply

3 x 1,5 mm - 0,5 m long cable 3 x 1,5 mm - 5 m long cable	
3 x 1,5 mm - 6 m long cable	Art. 70000321
3 x 1,5 mm - 8 m long cable	Art. 70000322
3 x 1,5 mm - 10 m long cable	Art. 70000323
3 x 1,5 mm - 12 m long cable	Art. 70000324
3 x 1,5 mm - 18 m long cable	Art. 70000325
3 x 1,5 mm - 20 m long cable	Art. 70000425
3 x 1,5 mm - 22 m long cable	Art. 70000426
3 x 1,5 mm - 25 m long cable	Art. 70000427
3 x 1,5 mm - 32 m long cable	Art. 70000430
3 x 1,5 mm - 42 m long cable	Art. 70000431
3 x 1,5 mm - 50 m long cable	Art. 70000432

5 x 1,5 mm - 0,5 m long cable	Art. 70000305
5 x 1,5 mm - 5 m long cable	Art. 70000316
5 x 1,5 mm - 6 m long cable	Art. 70000317
5 x 1,5 mm - 8 m long cable	Art. 70000318.
5 x 1,5 mm - 10 m long cable	Art. 70000306
5 x 1,5 mm - 12 m long cable	Art. 70000307
5 x 1,5 mm - 18 m long cable	Art. 70000308
5 x 1,5 mm - 20 m long cable	Art. 70000428
5 x 1,5 mm - 22 m long cable	Art. 70000429
5 x 1,5 mm - 25 m long cable	Art. 70000429
5 x 1,5 mm - 32 m long cable	Art. 70000433
5 x 1,5 mm - 42 m long cable	Art. 70000434
5 x 1,5 mm - 50 m long cable	Art. 70000435





# Certification



UK CO

EHL

CE - conformity with European Union's health, safety and environmental protection standards

The CE mark is placed on products to state conformity with the relevant EU health, safety and environmental protection standards. In case of electronic products, the standards are, for example, the Restriction of Hazardous Substances in Electrical and Electronic Equipment (RoHS) directive, Waste Electrical and Electronic Equipment (WEEE) directive, the Electromagnetic Compatibility (EMC) directive etc. The mark ensures that the product can be sold anywhere in the European Economic Area (EEA).

UKCA - conformity with the relevant essential requirements of Great Britain

UKCA is a product mark intended to demonstrate compliance with the directives set by Great Britain (England, Scotland and Wales). It is analogous to the European Union's CE marking, meaning that depending on the type of product the applicable regulations are different. In case of LED lighting, the relevant requirements are compliance with the Electromagnetic Compatibility Regulations, the Electrical Equipment (Safety) Regulations, the Restriction of the Use of Certain Hazardous Substances in Electrical and Electronic Equipment Regulations and the Ecodesign for Energy-Related Products and Energy Information (Lighting Products) Regulations.

EAC - compliance with the regulations of the Eurasian Customs Union

The EAC Mark demonstrates conformity with all technical regulations defined by the Eurasian Customs Union. The conformity is assessed by an accredited independent testing laboratory. The EAC marking is a requirement in order to place a product on the market of Russia and the Eurasian Economic Union.

### RoHS

RoHS - compliance with European Union's RoHS directive

The RoHS (Restriction of Hazardous Substances in Electrical and Electronic Equipment) directive restricts (with exceptions) the use of ten hazardous materials in the manufacture of various types of electronic and electrical equipment. The aim of the directive is to prevent the risks posed to human health and the environment related to the management of electronic and electrical waste.



Zhaga-D4i - compliance with the requirements of Zhaga Book 18 or 20 and DALI standard

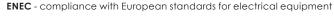
The Zhaga-D4i Mark represents the fact that a product is certified following the Zhaga-D4i joint certification program – a program established by Zhaga and the DALI Alliance (DiiA). The Zhaga part of the Mark represents that a product meets the requirements of Zhaga Book 18 or 20 – Zhaga standards that describe a smart interface between outdoor luminaires and sensing/ communication nodes. The DALI Alliance part of the Mark signifies that the product conforms with the DALI standard for intelligent, IoT-ready luminaires.



UL - compliance with UL standards for LED lighting [Coming soon]

UL stands for Underwriter Laboratories, a third-party certification company that's been around for over a century. UL sets industry-wide standards for products and performs testing according to these standards to ensure that the products marked with the UL mark are safe and high quality.





The ENEC Mark is the high quality European Mark for electrical equipment. It is governed by the European Testing Inspection Certification System which ensures that the testing of products is conducted at ENEC - accredited laboratories, following additional requirements regarding the testing procedures. The ENEC Mark means that the testing procedure was followed scrupulously and that the consumer can be certain of the product's safety and auality.



ENEC+ - compliance with European standards for LED - based electronic products

The ENEC+ Mark is the high quality European Mark for LED - based electronic products. It demonstrates the product's compliance with the IEC standards for performance of LED modules and LED based luminaires. The ENEC+ Mark can only be granted to a product that has already acquired the ENEC Mark.





#### International EPD System – Environmental Product Declaration available

An Environmental Product Declaration (EPD) is a declaration of the materials, energy, transportation and other resources involved in the production, use and end-of life of a specific product. It is based on a Life Cycle Assessment (LCA) study that complies with standards EN ISO 14040 and EN ISO 14044. A product's EPD can help evaluate its impact on the environment and make sustainable choices.

#### LED module replaceable by a professional

This pictogram shows that the LED modules included in the luminaire are only replaceable by a professional. This labeling is a requirement folowing the introdution of European Union's Regulation on energy labelling for light sources (EU) 2019/2015.

#### LED driver replaceable by a professional

This pictogram shows that the LED driver included in the luminaire is only replaceable by a professional. This labeling is a requirement folowing the introdution of European Union's Regulation on energy labelling for light sources (EU) 2019/2015.

### VIZULO

Bukultu street 11 Riga, LV – 1005, Latvia

Sales: + 371 67 383 023 Production: + 371 67 383 024

sales@vizulo.com www.vizulo.com



O VIZULOSOLUTIONS

