vizulo

S T O R K LITTLE BROTHER



Ventilation cable gland

Combines pressure equalization and cable gland in a single unit. It ensures high air flow rates as well as high water protection capacity

Glass

Flat glass. Glass is fixed to die-cast aluminium frame with metal clips and can easily be replaced

LED module

High quality LED's with optimal thermal resistance and energy consumption characteristic, for high lumen output and long expected life time. Color temperature available: 2700 K, 3000 K, 4000 K (1800 K, 2200 K, 3500 K, 5000 K, 5700 K, 6500 K available on customer request)

Sockets

Zhaga and NEMA sockets compatible

Protection

IP66 for the complete luminaire

Impact resistance

IK10 (Vandal protected) for the complete luminaire

Module temperature control

The LED driver will start reducing the light output when the LED's approach critical temperature. The temperature is measured via a sensor placed on the PCB (function available on customer request)

Body

Die-cast aluminium

Lighting protection

Built-in surge protection starting from 3 kV till 10 kV

Light regulation

STORK LITTLE BROTHER drivers offer integrated midnight dimming and network-controlled 1-10 V and DALI protocols

Opening

Die-cast aluminium clip for tool-less opening or closing, fixed to the frame with stainless steel spring for easy maintanace

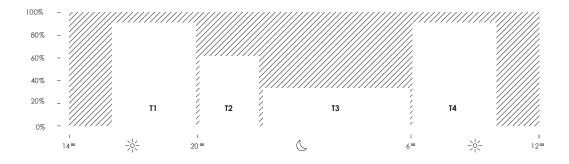
Safety switch

Safety switch disconnects power on opening



Midnight dimming

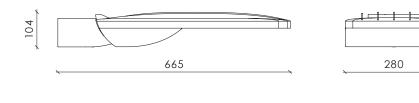
Midnight dimming provides multi-stage night-time power reduction based on an internal timer referenced to the power on/off time. There is no need for an external control infrastructure. The unit automatically performs a dimming profile based on the predefined scheduled reference to the midpoint, which is calculated based on the power on/off times.

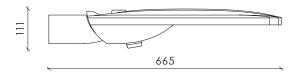


with 60 mm console

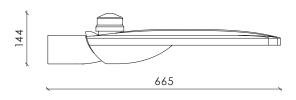


Other colors available on request

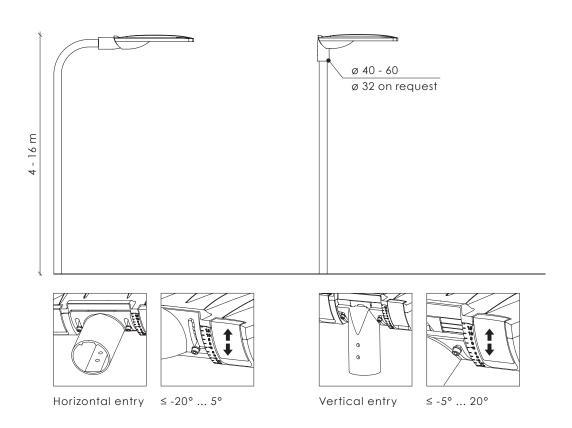




Dimensions with 2 Zhaga connectors



Dimensions with NEMA socket



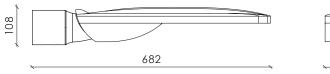
Note! Only those models with fixed mounting position (0° relative to the ground) are DarkSky approved!

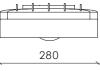
with 76 mm console

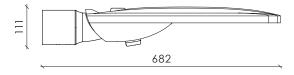


RAL7035 RAL9006 DB703 RAL9005

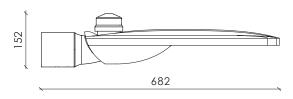
Other colors available on request



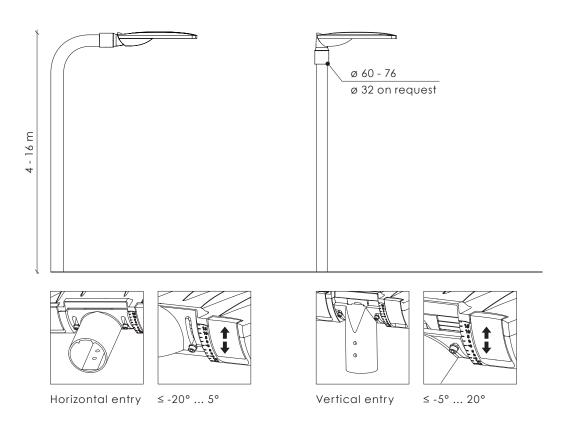




Dimensions with 2 Zhaga connectors



Dimensions with NEMA socket



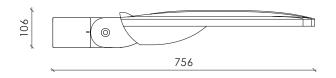
Note! Only those models with fixed mounting position (0° relative to the ground) are DarkSky approved!

with 60 mm adjustable console

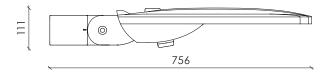


Other colors

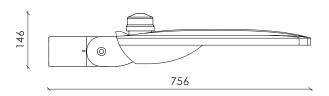
RAL7035 RAL9006 DB703



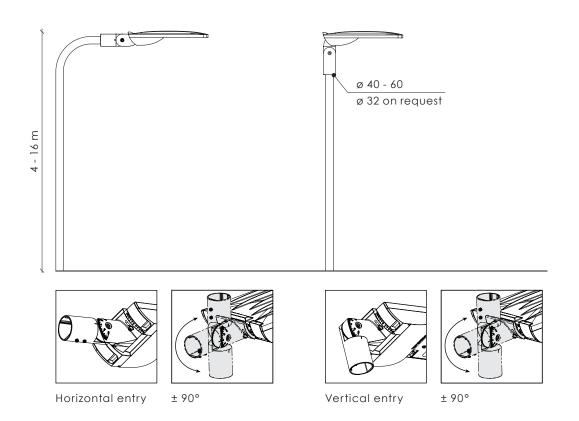
×	280	



Dimensions with 2 Zhaga connectors



Dimensions with NEMA socket



Note! Only those models with fixed mounting position (0° relative to the ground) are DarkSky approved!

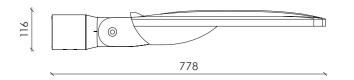
with 76 mm adjustable console



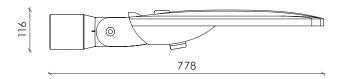
available on request

RAL7035 RAL9006 DB703

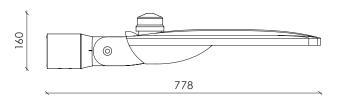
RAL9005



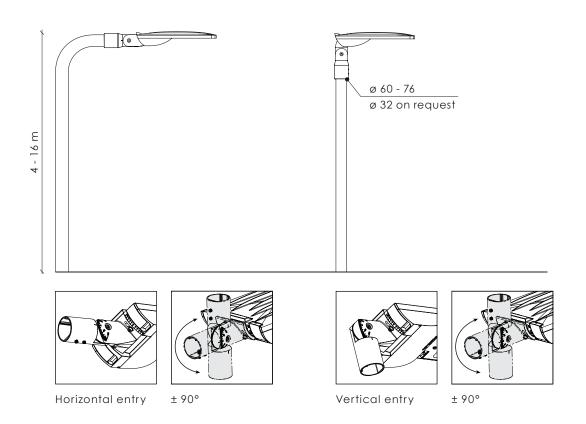
280
×



Dimensions with 2 Zhaga connectors



Dimensions with NEMA socket



Note! Only those models with fixed mounting position (0° relative to the ground) are DarkSky approved!

Technical information



0.04 m²

v	198 - 264 / 110 - 277 / 90 - 305 (1	Body:	Die-cast aluminium
Hz	50 - 60	Dimming:	DALI / 1-10 V / Midnight dimming /
W	5 - 200		Step dimming / Mains dimming
lm	487 - 29512 ⁽²	Initial chromaticity:	MacAdam 5
lm/W	98 - 194 ⁽³	Lifetime:	Eco 100 000 h (L90B10) at Ta = 25 °C*
Κ	2700 / 3000 / 4000 /		Standard 100 000 h (L98B10) at Ta = 25 °C*
	TW 2700 - 6500 ⁽⁴		High density 100 000 h (L98B10) at Ta = 25 °C*
°C	-40 up to +50 ⁽⁵	Warranty:	5 years
CRI	>70 / >80 / >90 (4	Installation:	Tool-less
		Spigot:	32 - 40 mm ⁽⁶ / 40 - 60 mm / 60 - 76 mm
		Socket:	NEMA Top / Zhaga Top and Bottom
		Intelligent Control:	Stand-alone / Group / CMS
		Sensor:	Motion / Motion + Daylight / Daylight
		Surge protection:	4 / 6 / 10 kV ⁽⁷
		Nature friendly:	PC Amber / Red / 1800 K
		Corrosion protection:	Up to C5
		Neto weight:	Up to 7.53 kg
		Max. wind load	

- ¹⁾ Maximum operating voltage, ENEC certificate voltage 198 264 V / 90 305 V, UL certificate voltage 110 277 V
- $^{\rm 2)}$ Lumen output indicated at CRI > 70
- ³⁾ This value depends from configuration and can reach even higher number when max efficient components are combined

area, SCd:

- ⁴⁾ 1800 / 2200 / 3500 / 5000 / 5700 / 6500 K available on request along with other not listed CRI and CCT
- Note! Only fixtures with CCT of 3000 K or lower are DarkSky approved!
- ⁵⁾ Operating temperature differs depending on chosen output wattage
- ⁶⁾ Achievable with an adapter for 40 60 mm spigot
- ⁷⁾ 10 kV (L-N; L/N-PE) surge protection device available on request
- ⁸⁾ Check SundaHus web page for product assessment results

* This value is only informative and may change according to selected article. LED Lifetime is strongly depending from LEDs current and junction temperature – increase in LED current and luminaire power lead to increase of junction temperature and as consequence lifetime decrease. Thus, luminaire models with lower power, lower current (and lower junction temperature) will have higher lifetime than standard models. And high power and high current luminaire models may have negative lifetime deviation comparing to standard models. To receive precise value please contact VIZULO export representatives.

Technical parameters for final product can differ from typical data by 7% due to special conditions of LED manufacturing processes.

4000 K | CRI 70

				1			I		
Number of LED's	8			16			32		
Nominal current, mA	140	500	700	280	500	760	280	500	750
Power, W	5	14	19	15	26	39	28	50	75
Luminous Flux, Im	570	1900	2540	2180	3600	5300	4500	7550	10650
Efficacy, lm/W	114	136	134	145	138	136	161	151	142
Power factor, PF	U	p to 0.9	94		Up to 0.9	8	Up to 0.97		
				1					
Number of LED's		48			64				
Nominal current, mA	270	500	690	250	500	700			
Power, W	40	75	102	50	98	137			
Luminous Flux, Im	6360	11000	14800	8000	15000	19800			
Efficacy, lm/W	159	147	145	160	153	145			
Power factor, PF	U	p to 0.9	96	Up to 0.98					
Luminaire efficacy	2700 K	5 - 1	37 W	487 -	17000 lm	ר 98	- 140 lm	n/W	
	3000 K 5 - 137 W		540 -	18500 ln	n 10	08 - 152 lm/W			
	5000 K	5 - 1	37 W	570 - 19800 lm 11-			14 - 161 lm/W		
	5700 K	5 - 1	37 W	570 -	19800 lm	ר 11∡	4 - 161 Ir	n/W	

High density modules

* Data for V01 optic. Check VIZULO members section for additional information

4000 K | CRI 70

	24			128	
330	530	730	470	490	515
25	40	55	178	185	200
3770	5835	7655	27265	28179	29512
151	146	139	153	152	148
U	p to 0.98	3	L	Jp to 0.9	9
2700 K	25 - 2	200 W	3231 -	25295 li	m 119 - 138 lm/W
3000 K	25 - 2	200 W	3553 -	27826	m 129 - 152 lm/W
5000 K	25 - 2	200 W	3770 -	29512 lı	m 135 - 158 lm/W
5700 K	25 - 2	200 W	3770 -	29512 lı	m 135 - 158 lm/W
	25 3770 151 U 2700 K 3000 K 5000 K	330 530 25 40 3770 5835 151 146 Up to 0.98 2700 K 25 - 2 3000 K 25 - 2 5000 K 25 - 2	330 530 730 25 40 55 3770 5835 7655 151 146 139 Up to 0.98 2700 K 25 - 200 W 3000 K 25 - 200 W 5000 K 25 - 200 W	330 530 730 470 25 40 55 178 3770 5835 7655 27265 151 146 139 153 Up to 0.98 U U 2700 K 25 - 200 W 3231 - 3000 K 25 - 200 W 3553 - 5000 K 25 - 200 W 3770 -	330 530 730 470 490 25 40 55 178 185 3770 5835 7655 27265 28179 151 146 139 153 152 Up to 0.98 Up to 0.9 Up to 0.9 2700 K 25 - 200 W 3231 - 25295 In 3000 K 25 - 200 W 3553 - 27826 In 5000 K 25 - 200 W 3770 - 29512 In

4000 K | CRI 70

		0			1.4			0.4			20		
Number of LED's		8			16			24			32		
Nominal current, mA	280	490	700	200	480	705	270	490	700	250	495	695	
Power, W	15	26	38	20	50	75	40	75	110	50	100	145	
Luminous Flux, Im	2240	3720	4090	3215	7225	10080	6380	10945	14795	8000	14550	19475	
Efficacy, Im/W	149	143	134	161	144	134	160	146	135	160	146	134	
Power factor, PF		Up to 0.9	78	ι	Jp to 0.9	98	1	Up to 0.98			Up to 0.99		
							I						
Number of LED's		36			48			64					
Nominal current, mA	265	490	690	270	500	655	455	470	505				
Power, W	60	110	160	80	150	200	178	185	200				
Luminous Flux, Im	9425	16130	21644	12740	21710	27420	26510	27340	29065				
Efficacy, lm/W	157	147	135	159	145	137	149	148	145				
Power factor, PF		Up to 0.9	79	Ι ι	Up to 0.99 Up to 0.99								
Luminaire efficacy	2700	K 15-	200 W	2087 -	27050 I	m 12	5 - 150 I	m/W					
	3000	K 15-	200 W	2146 -	27815 lr	m 12	8 - 154	m/W					
	5000	K 15-	200 W	2221 -	28780	m 13	3 - 159	m/W					
	5700		200 W	2190 -	283801		1 - 157						
	2.00							,					

Model name principles

		B - Basic (F - Flood flood light)	S - Smooth (finless)	R - Rough (extra fins)	E - Eco		ed Voltage Range) - 305 V)
S	SRL 🗄							
Power [W]	005 200							
Color rendering index	≥70 - 7 ≥80 - 8							
Standard values:	800 6500 3000 K - 30 4000 K - 40 full list below							
type 8	2 - L01 LZ9 - V01 VZ9 full list below							
LED module type 8 LEDs, type 2x 16 LEDs, type 2 32 LEDs, type 4	x2 lens - AB							
LED quantity	004 128							
silver (RAL	9005) - CB 9006) - CS B 703) - CA e on request							
Console post top / side-entry post top / side-entry, ±90' post top / side-entry, ±90' fi	y, 76 mm - T ², 60 mm - R							
midnight di NEMA socke Zhaga socke	et (DALI) - Y							
Surge protector 6 kV 10 kV integrated i separate built-in 10 kV/10 separate built-in 30 kV/15	ka Spd - H							
Insulation	class I - 1 class II - 2					EXAMPLE	SRLB 025 730	L01 AB016 CSN NG1
• Full list of options								
Color temperature [K]	Lens			Dimmin	g		LED modul	e type
1800 6500 2700 K - 27		8 - V01 VZ9 2x2 - L01 L2		non dim DALI - D	nmable - N			e 2x2 lens - AA pe 2x2 lens - AB

2700 K - 27 3000 K - 30 4000 K - 40 Tunable White 2700-6500 - TW Nature Friendly Red - NR Nature Friendly Amber - NA Nature Friendly 1800 K - NK

type 2x2 - L01 ... L29 type 2x2 - B01 ... BZ9 type 4x2 - B01 ... BZ9 type 6x1 - T01 ... TZ9 type 12 - Y01 ... YZ9 type 1 - Z01 ... ZZ9 custom configuration - M01 ... NZ9

non dimmable - N DALI - D 1-10 V - A midnight dimming - M midnight dimming + DALI - R step dimming - S mains dimming - L wireless - W NEMA socket (DALI) - Y Zhaga socket (DALI) - Z *custom configuration - X 8 LEDs, type 2x2 lens - AA 16 LEDs, type 2x2 lens - AB 16 LEDs, type 8 lens - AF 32 LEDs, type 8 lens - AG 4 LEDs, type 2x2 lens - BG 8 LEDs, type 8 lens - BH 16 LEDs, type 4x2 lens - BT 32 LEDs, type 4x2 lens - BU

* CUSTOM CONFIGURATION EXAMPLE

NEMA socket + Zhaga socket; NEMA socket + Zhaga socket + midnight dimming; etc. Custom configuration information is available in order confirmation.

LED modules

Туре	Max module quantity	Min LED quantity per module	Max LED quantity per module	Max LED quantity per luminaire	LED step	LED type	Lens type	Layout
BG	4	2	4	16	2	Standard Eco	type 2x2 L01LZ9	
BH	4	2	8	32	4	Standard	type 8 V01VZ9	
AA	4	4	8	32	2	Standard Eco	type 2x2 L01LZ9	
AF	4	4	16	64	4	Standard	type 8 V01VZ9	
BT	4	4	16	64	4	Standard	type 4x2 B01BZ9	
AB	4	8	16	64	2	Standard Eco	type 2x2 L01LZ9	0 0 0 0 0 0 0 0 0 0 0 0 0 0 0 0
AG	4	16	32	128	4	Standard	type 8 V01VZ9	
BU	4	16	32	128	4	Standard	type 4x2 B01BZ9	

Cable core count

Socket	Dimming	Model number abbreviation	Input cable core count - Class I	Input cable core count - Class II
None	None	Ν	3	2
None	DALI	D	5	4
None	Midnight dimming	Μ	3	2
None	Midnight dimming + DALI	R	5	4
None	Step dimming	S	5 (1	4 (1
None	Mains dimming	L	3	2
Zhaga	DALI	Z	3 (2	2 (2
Zhaga	Midnight dimming	Х	3	2
Zhaga	Mains dimming	Х	3	2
NEMA	DALI	Y	3 / 5 (3	2 / 4 (3
NEMA	Midnight dimming	Х	3	2
NEMA	Step dimming	Х	5 (1	4 (1
NEMA	Mains dimming	Х	3	2
	Mains anning	X	0	Z

 $^{1)}$ 1 core unused

 $^{\mbox{\tiny 2)}}\,$ DALI wires used only for internal connection between driver and Zhaga socket(s)

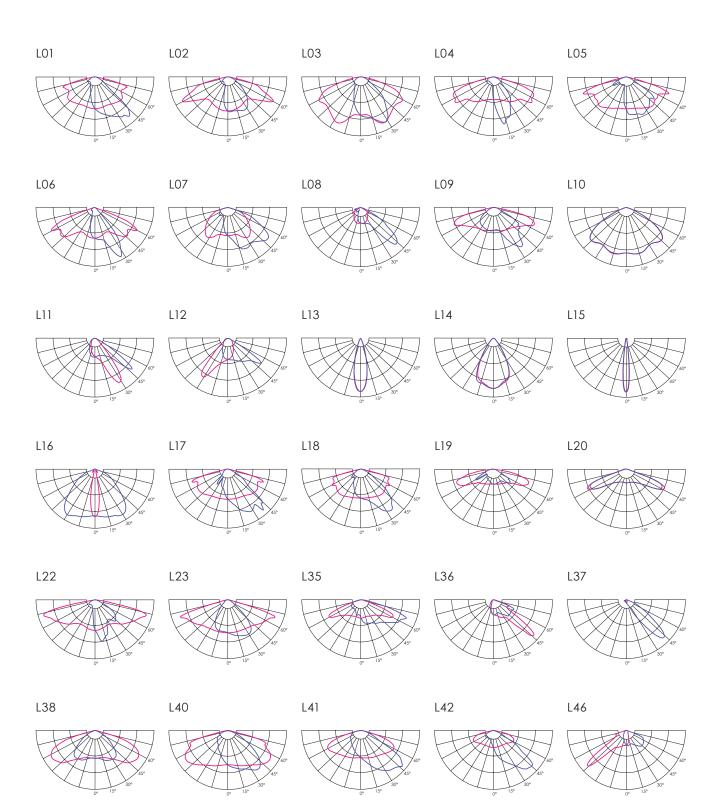
³⁾ +2 cores for external DALI connection

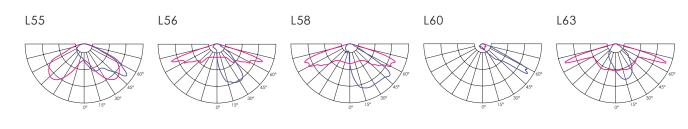
Tool-less access to the power supply



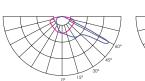
Optics

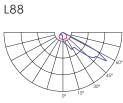
Standard modules

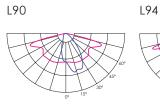


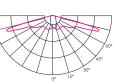


L66

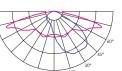






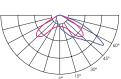


LB2



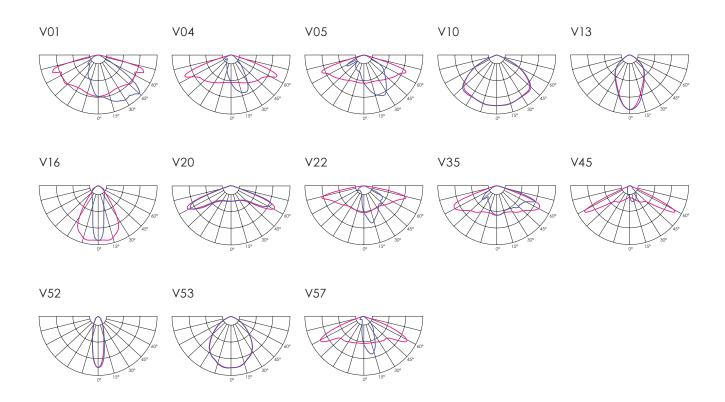


LB3



LC1

High density modules





Pedestrian crossing optics

	IP66	IK10	CE	UK CA	EHE	RoHS	ZDi





V	198 - 264 / 110 - 277 / 90 - 305 ⁽¹	Body:
Hz	50 - 60	Dimming:
W	5 - 137 (2	
	15 - 200 (3	Initial chromat
lm	Up to 19800 ⁽²	Lifetime:
	Up to 29065 ⁽³	
lm/W	Up to 194 ⁽⁴	Warranty:
Κ	2700 / 3000 / 4000 /	Installation:
	TW 2700 - 6500 ⁽⁵	Spigot:
°C	-40 up to +50 ⁽⁶	Socket:
CRI	>70 / >80 / >90 ⁽⁵	Intelligent Con
		Sensor:
		Surge protection

Body:	Die-cast aluminium
Dimming:	DALI / 1-10 V / Midnight dimming /
	Step dimming / Mains dimming
Initial chromaticity:	MacAdam 5
Lifetime:	Eco 100 000 h (L90B10) at Ta = 25 °C*
	Standard 100 000 h (L98B10) at Ta = 25 °C*
Warranty:	5 years
Installation:	Tool-less
Spigot:	32 - 40 mm ⁽⁷ / 40 - 60 mm / 60 - 76 mm
Socket:	NEMA Top / Zhaga Top and Bottom
Intelligent Control:	Stand-alone / Group / CMS
Sensor:	Motion / Motion + Daylight / Daylight
Surge protection:	4 / 6 / 10 kV ⁽⁸
Nature friendly:	PC Amber / Red / 1800 K
Corrosion protection:	Up to C5
Neto weight:	Up to 7.53 kg
Max. wind load	
area, SCd:	0.04 m ²

¹⁾ Maximum operating voltage, ENEC certificate voltage 198 - 264 V / 90 - 305 V, UL certificate voltage 110 - 277 V

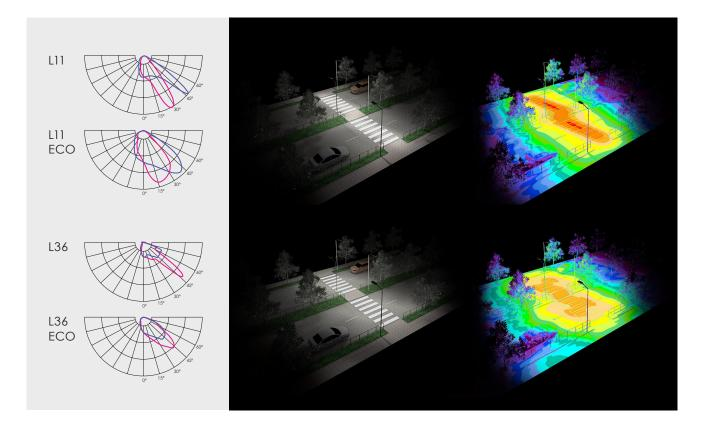
- ²⁾ Standard modules, lumen output indicated at CRI > 70
- ³⁾ ECO modules, lumen output indicated at CRI > 70
- ⁴⁾ This value depends from configuration and can reach even higher number when max efficient components are combined

- ⁵⁾ 1800 / 2200 / 3500 / 5000 / 5700 / 6500 K available on request along with other not listed CRI and CCT
- Note! Only fixtures with CCT of 3000 K or lower are DarkSky approved!
- ⁶⁾ Operating temperature differs depending on chosen output wattage
- 7) Achievable with an adapter for 40 60 mm spigot
- ⁸⁾ 10 kV (L-N; L/N-PE) surge protection device available on request
- ⁹⁾ Check SundaHus web page for product assessment results

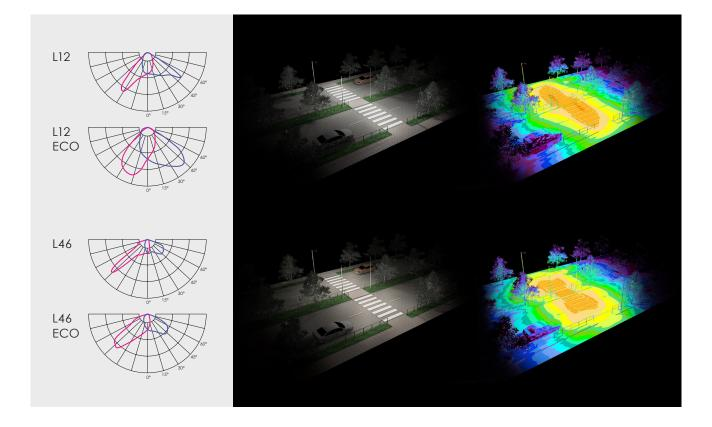
* This value is only informative and may change according to selected article. LED Lifetime is strongly depending from LEDs current and junction temperature – increase in LED current and luminaire power lead to increase of junction temperature and as consequence lifetime decrease. Thus, luminaire models with lower power, lower current (and lower junction temperature) will have higher lifetime than standard models. And high power and high current luminaire models may have negative lifetime deviation comparing to standard models. To receive precise value please contact VIZULO export representatives.

Technical parameters for final product can differ from typical data by 7% due to special conditions of LED manufacturing processes.

Right side traffic



Left side traffic



Backlight cutter

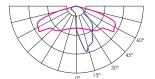
Backlight cutter | black



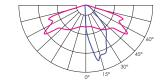
Backlight cutter | white Art. 70000662

Optical loses from 10% to 31% depending from used optic.

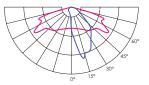
Without backlight cutter




Backlight cutter | black



Backlight cutter | white





Visors

Ч Back visor	SRL back visor silver (RAL9006) Art. 70044156
凶 Back + front visor	SRL front visor silver (RAL9006) Art. 70044155
뇌 Back + front + side visors	SRL left side visor silver (RAL9006) Art. 70044157 SRL right side visor silver (RAL9006) Art. 70044158 SRL visor set silver (RAL9006) Art. 70044190

Accessories

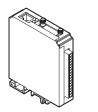
MAUGLO Segment controller

Segment Controller receives commands from MAUGLO server via GSM and transmits tasks to Luminaire Controller via radio frequency communication.

MAUGLO Luminaire controller

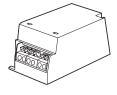
Luminaire Controller is wireless mesh-networking device that uses 868 MHz for communication with Segment Controller and other Luminaire Controllers. It is delivered in various configurations to meet the needs of your applications.

Art. 70010004



MAUGLO Surge Protection device

Surge Protection device offersprotection against lighting surges; Voltage Protection level up (L-N) \leq 1,5 kV Voltage Protection level up (L/N-PE) ≤ 2,0 kV $U_{oc} = 10 \text{ kV}$ $I_{max} = 10 \text{ kA}$ $I_{nom} = 5 \text{ kA}$



Radio Frequency Antenna

Heavy duty IP67 enclosure Mounted in cabinet or luminaire body with 14 mm screw SMA connector

Art. 70000108



NEMA Socket

2213362-3, 5 pin NEMA socket 105°C wires 2213362-4, 7 pin NEMA socket 105°C wires Art. 70000362 Art. 70000333



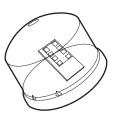
Dummy Link for NEMA Socket

Art. 70000113



MSLC205RG Luminaire controller + radar, Zhaga, 80 mm

Art. 70010027





Art. 70020001

Art. 70010001 / LC2M-23-05-R Luminaire Controller - 2 relays

Art. 70010002 / LC2M-12-05-R Luminaire Controller - 1 relay

MSLC205RGL Luminaire controller, Zhaga, 80 mm Art. 70010029



Zhaga socket no cap

Art. 70000612



Zhaga socket with cap

Art. 70000613



Console adapter

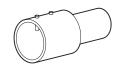
40 mm to 30 mm

Art. 70055002



Console adapter Spigot size 60 - 76 mm

Art. 70044002



Wall mounting bracket

Spigot size 40 - 60 mm

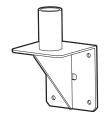
Art. 70044001



Wall mounting bracket

Vertical

Art. 70044004



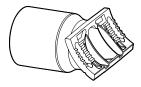
Data subject to change | Last modified | April 17, 2024

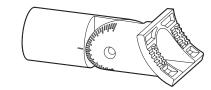
Console 76 mm

76 mm - Stork/ Stork LB

RAL7035	Art. 70044177
RAL9006	Art. 70044011
DB703	Art. 70044179
RAL9005	Art. 70044178

.....Art. 70044141





NIIM \bigcirc

Adjustable Console ±90°

Adjustable Console ±90°

60 mm - Stork/ Stork LB

RAL9005 ...

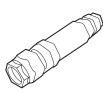
76 mm - Stork/ Stork LB

RAL7035	Art. 70044176
RAL9006	Art. 70044013
RAL9005	Art. 70044142

Device connector

Art. 70000315

IP66 rated connector offers easy installation of the street luminaires. 4 wire cable connector without PE connection.



Connector

IP66 rated connector offers easy installation of the street luminaires. 3 wire cable connector

Art. 70000313

Art. 70000304



Connector

IP66 rated connector offers easy installation of the street luminaires. 5 wire cable connector



Connection cable

Male - free end, length 1 m, RST20i3, 3 pole, 250 V, 16 A, cable type H05VV, cross section 1,5 mm²

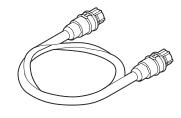
Art. 70000363





Pre-installed cable sets For external power supply

0,5 m long cable	Art. 70000436
5 m long cable	Art. 70000437
6 m long cable	Art. 70000438
8 m long cable	Art. 70000439
10 m long cable	Art. 70000440
12 m long cable	Art. 70000441
18 m long cable	Art. 70000442
20 m long cable	Art. 70000443
22 m long cable	Art. 70000444
25 m long cable	Art. 70000445

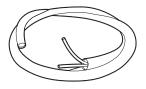


Pre-installed cable sets For internal power supply

2 x 1,5 mm - 0,5 m long cableArt. 70)00418
2 x 1,5 mm - 5 m long cable	000342
2 x 1,5 mm - 6 m long cableArt. 70	000337
2 x 1,5 mm - 8 m long cableArt. 70	000344
2 x 1,5 mm - 10 m long cableArt. 70	000338
2 x 1,5 mm - 12 m long cableArt. 70	000345
2 x 1,5 mm - 18 m long cableArt. 70	00419

3 x 1,5 mm - 0,5 m long cable	Art. 70000319
3 x 1,5 mm - 5 m long cable	Art. 70000320
3 x 1,5 mm - 6 m long cable	Art. 70000321
3 x 1,5 mm - 8 m long cable	Art. 70000322
3 x 1,5 mm - 10 m long cable	Art. 70000323
3 x 1,5 mm - 12 m long cable	Art. 70000324
3 x 1,5 mm - 18 m long cable	Art. 70000325
3 x 1,5 mm - 20 m long cable	Art. 70000425
3 x 1,5 mm - 22 m long cable	Art. 70000426
3 x 1,5 mm - 25 m long cable	Art. 70000427
3 x 1,5 mm - 32 m long cable	Art. 70000430
3 x 1,5 mm - 42 m long cable	Art. 70000431
3 x 1,5 mm - 50 m long cable	Art. 70000432

5 x 1,5 mm - 0,5 m long cable	Art. 70000305
5 x 1,5 mm - 5 m long cable	Art. 70000316
5 x 1,5 mm - 6 m long cable	Art. 70000317
5 x 1,5 mm - 8 m long cable	Art. 70000318
5 x 1,5 mm - 10 m long cable	Art. 70000306
5 x 1,5 mm - 12 m long cable	Art. 70000307
5 x 1,5 mm - 18 m long cable	Art. 70000308
5 x 1,5 mm - 20 m long cable	Art. 70000428
5 x 1,5 mm - 22 m long cable	Art. 70000429
5 x 1,5 mm - 25 m long cable	Art. 70000429
5 x 1,5 mm - 32 m long cable	Art. 70000433
5 x 1,5 mm - 42 m long cable	Art. 70000434
5 x 1,5 mm - 50 m long cable	Art. 70000435







Certification

CE

CE - conformity with European Union's health, safety and environmental protection standards

The CE mark is placed on products to state conformity with the relevant EU health, safety and environmental protection standards. In case of electronic products, the standards are, for example, the Restriction of Hazardous Substances in Electrical and Electronic Equipment (ROHS) directive, Waste Electrical and Electronic Equipment (WEEE) directive, the Electromagnetic Compatibility (EMC) directive etc. The mark ensures that the product can be sold anywhere in the European Economic Area (EEA).

UK CA

UKCA - conformity with the relevant essential requirements of Great Britain

UKCA is a product mark intended to demonstrate compliance with the directives set by Great Britain (England, Scotland and Wales). It is analogous to the European Union's CE marking, meaning that depending on the type of product the applicable regulations are different. In case of LED lighting, the relevant requirements are compliance with the Electromagnetic Compatibility Regulations, the Electrical Equipment (Safety) Regulations, the Restriction of the Use of Certain Hazardous Substances in Electrical and Electronic Equipment Regulations and the Ecodesign for Energy-Related Products and Energy Information (Lighting Products) Regulations.

EHC

EAC - compliance with the regulations of the Eurasian Customs Union

The EAC Mark demonstrates conformity with all technical regulations defined by the Eurasian Customs Union. The conformity is assessed by an accredited independent testing laboratory. The EAC marking is a requirement in order to place a product on the market of Russia and the Eurasian Economic Union.

RoHS

RoHS – compliance with European Union's RoHS directive

The RoHS (Restriction of Hazardous Substances in Electrical and Electronic Equipment) directive restricts (with exceptions) the use of ten hazardous materials in the manufacture of various types of electronic and electrical equipment. The aim of the directive is to prevent the risks posed to human health and the environment related to the management of electronic and electrical waste.

 Z_{0}

Zhaga-D4i - compliance with the requirements of Zhaga Book 18 or 20 and DALI standard

The Zhaga-D4i Mark represents the fact that a product is certified following the Zhaga-D4i joint certification program – a program established by Zhaga and the DALI Alliance (DiiA). The Zhaga part of the Mark represents that a product meets the requirements of Zhaga Book 18 or 20 – Zhaga standards that describe a smart interface between outdoor luminaires and sensing/ communication nodes. The DALI Alliance part of the Mark signifies that the product conforms with the DALI standard for intelligent, IoT-ready luminaires.



 $\ensuremath{\text{\rm UL}}\xspace$ - compliance with $\ensuremath{\text{\rm UL}}\xspace$ standards for LED lighting

UL stands for Underwriter Laboratories, a third-party certification company that's been around for over a century. UL sets industry-wide standards for products and performs testing according to these standards to ensure that the products marked with the UL mark are safe and high quality.



ENEC - compliance with European standards for electrical equipment

The ENEC Mark is the high quality European Mark for electrical equipment. It is governed by the European Testing Inspection Certification System which ensures that the testing of products is conducted at ENEC – accredited laboratories, following additional requirements regarding the testing procedures. The ENEC Mark means that the testing procedure was followed scrupulously and that the consumer can be certain of the product's safety and quality.



ENEC+ - compliance with European standards for LED – based electronic products

The ENEC+ Mark is the high quality European Mark for LED – based electronic products. It demonstrates the product's compliance with the IEC standards for performance of LED modules and LED based luminaires. The ENEC+ Mark can only be granted to a product that has already acquired the ENEC Mark.



DarkSky Approved - a DarkSky program seal of approval

DarkSky Approved certification is granted to outdoor lighting fixtures meeting the criteria outlined by DarkSky, an organization that aims to reduce light pollution, enabling clearer night skies and mitigating the impact on wildlife and human health. DarkSky Approved luminaires are shielded to cut off uplight, utilize energy-efficient light sources, and employ measures to limit glare. This certification reflects a dedication to responsible outdoor lighting, valued by communities, businesses, and individuals striving to protect nocturnal environments.



International EPD System – Environmental Product Declaration available

An Environmental Product Declaration (EPD) is a declaration of the materials, energy, transportation and other resources involved in the production, use and end-of life of a specific product. It is based on a Life Cycle Assessment (LCA) study that complies with standards EN ISO 14040 and EN ISO 14044. A product's EPD can help evaluate its impact on the environment and make sustainable choices.



Synergrid approved - compliance with Synergid requirements for LED lighting

Synergrid is a federation of electricity and natural gas network operators in Belgium. The Synergrid approval mark means that the product is compliant with the design, safety and performance requirements set by Synergrid. The approval can be confirmed by checking the official list of Synergrid approved luminaires on the Synergrid website.

SundaHus

SundaHus – product material data assessment

SundaHus i Linköping AB (publ) is a consulting company for the improvement of indoor environmental quality. The company conducts health and environmental assessments of building materials and assigns each product a letter evaluation:

- A products that provide minimal health risks
- **B** products that do no qualify for A, but do not match the criteria for C+, C- or D
- C+ products that risk exposure to substances of very high concern
- C- products that risk exposure to toxic or volatile substances, as well as negatively impact the environment
- D products that cannot be assessed due to insufficient data



LED module replaceable by a professional

This pictogram shows that the LED modules included in the luminaire are only replaceable by a professional. This labeling is a requirement following the introduction of European Union's Regulation on energy labelling for light sources (EU) 2019/2015.



LED driver replaceable by a professional

This pictogram shows that the LED driver included in the luminaire is only replaceable by a professional. This labeling is a requirement following the introduction of European Union's Regulation on energy labelling for light sources (EU) 2019/2015.

References







Gothenburg | Sweden



Hafnarfjordur | Iceland

VIZULO

Bukultu street 11 Riga, LV – 1005, Latvia

Sales: + 371 67 383 023 Production: + 371 67 383 024

sales@vizulo.com www.vizulo.com



O VIZULOSOLUTIONS

A CONTRACTOR

Second State